Strange quark content of nucleon From Domain Wall Fermion

Chulwoo Jung Brookhaven National Laboratory for RBC/UKQCD collaborations

> Brookaven Forum 2013 May 2, 2013



RBC nucleon group

Yasumich Aoki (Nagoya U.) Tom Blum (U. of Connecticut) Taku Izubuchi (BNL) Chulwoo Jung (BNL) Meifeng Lin (ANL) Shigemi Ohta (IPNS/KEK) Shoichi Sasaki (U. of Tokyo) Eigo Shintani (BNL) Takeshi Yamazaki (KMI, Nagoya U.)

Work done on computing resources provided by

- New York Blue (NYCCS,BNL)
- Extreme Science and Engineering Discovery Environment (XSEDE), supported by NSF
- RIKEN Integrated Cluster of Clusters (RICC) @ RIKEN
- Argonne Leadership Computing Facility (ALCF)

Motivation

Strange quark content of the nucleon $\langle N|\bar{s}s|N\rangle$ is one of the quantities which traditionally has needed measurement of disconnected diagrams on the lattice, hence expensive/noisy. Recently, closely related quantities

$$\sigma_{\pi N} = m_{ud} \langle N | \bar{u}u + \bar{d}d | N \rangle, \sigma_0 = m_{ud} \langle N | \bar{u}u + \bar{d}d - 2\bar{s}s | N \rangle$$

$$f_{T_s} = \frac{m_s \langle N | \bar{s}s | N \rangle}{m_N} = \frac{dm_N}{dm_s} \times \frac{m_s}{m_N}, \quad y_N = \frac{2 \langle N | \bar{s}s | N \rangle}{\langle N | \bar{u}u + \bar{d}d | N \rangle}$$

has been getting attention, since it is crucial in Weakly Interacting Massive Particles(WIMP) search, via its interaction to Nucleon. Spint independent cross section σ_{SI}

$$\sigma_{SI} \sim \left[\sum f_N\right]^2, \quad \frac{f_N}{m_N} = \sum_{q=u,d,s} f_{T_s} \frac{\alpha_{3q}}{m_q} + \cdots$$

Motivation(cont.)

- Despite the attention $\langle N|\bar{s}s|N\rangle$ has been getting, number of studies with chiral and, especially continuum $(a\to 0)$ extrapolation is relatively limited.
- Good test of various techniques of noise reduction. Serves as a guide for future studies on more realistic ensembles with much noisier nucleons.
- Preliminary reports reported in Lattice 2010,2012
 - for $a \sim 0.08$ ensemble, new contractions with smeared sink, reweighting factors on more configurations
 - \bullet for $a\sim0.11$ ensemble, Increased measurements with box source



$\langle N|\bar{s}s|N\rangle$ from Lattice QCD

Different approaches to calculate $\langle N|\bar{s}s|N\rangle$:

• Direct measurement: measure 3-point function (ETMC, QCDSF(2f) χ QCD, ...)

$$\langle N|\bar{s}s|N\rangle = \lim_{0\ll t'\ll t} \frac{\langle \bar{O}_N(0)\bar{s}s(t')O_N(t)\rangle}{\langle \bar{O}_N(0)O_N(t)\rangle}$$

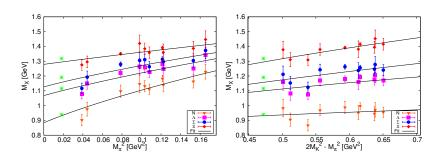
Use Feynman-Hellman theorem

$$\langle \bar{O}_N(0)O_N(t) \rangle \sim e^{-M_N t}, \quad \langle N | \bar{s} s | N \rangle = \frac{dM_N}{dm_s}$$

- First fitting M_N to a BChPT (Adelaide, QCDSF,BMW...)
- Chain rule $\frac{dS}{dm_s} \sim \langle \bar{\psi}\psi \rangle (m_s)$ (MILC).
- Numerical derivative, via reweighting



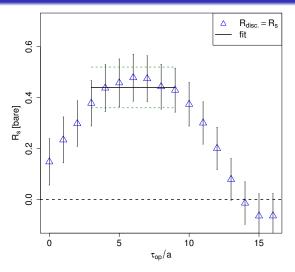
ChPT fitting



From BM&W collaboration (1109.4265)

Intro Motivation NssN Reweighting Results Summary

Direct (3pt)



From ETMC(1202.1480)



$\langle N|\bar{s}s|N\rangle$ from Lattice QCD

Group(arXiv)	<u> </u>	a	m	$\langle N \bar{s}s N\rangle$	f_{T_s}	УN
$N_F = 2 + 1$						
Adelaide (0901.3310)	ChPT	1	5		0.033(16)(4)(2)	
(1301.3231)	'	'	'		$0.022\binom{+47}{-6}$	
MILC (0905.2432)	dM dm	3		0.69(7)(9)	0.063(6)(9)	
(1204.3866)	"	3	'	0.637(55)(74)		
BMW(1109.4265)	ChPT	3			$0.036(14)(^{+30}_{-25})$	0.20(7)(
QCDSF(1110.4971)	dM *	1			0.076(36)(63)	
Engelhardt (1210.0025)	3pt	1	3		0.046(11)	
$\chi QCD(1304.1194)$	3pt	1	1		0.0334(62)	
JLQCD (1208.4185)	3pt	1	6		0.009(15)(16)	
Walker-Loud(1301.1114)	$\frac{dM}{dm}$	2			0.053(11)(16)	
$N_F = 2 + 1 + 1$						
ETMC (1111.5426)	3pt	1	1			0.066(11
(1202.1480)		* '	'		0.014(5)(1)	0.082(16)
MILC(HISQ)	$\frac{dM}{dm}$	4		0.44(8)(5)		

Reweighting of dynamical strange quark

Lattice spacing is a nontrivial function of β and one does not know it until it is measured on thermalized configurations.

In practice, ensembles with different strange quark masses are needed to interpolate (simple linear interpolation or SU(3) ChPT), or we have to reply on extrapolation.

Reweighting in strange quark has been shown to be effective for quantities such as f_{π}, m_{π}, B_{K} , which allows for elimination of systematic error from deviations of strange quark mass from physical value. RBC/UKQCD (arXiv:1011.0892)

Reweighting factors already exist for these ensembles. Only need nucleon 2pt to calculate $\langle N|\bar{s}s|N\rangle$.

Reweighting: Basics

$$w_{i}(m'_{s}, m_{s}) = \det \left(\frac{D_{2}^{\dagger}D_{2}}{D_{1}^{\dagger}D_{1}}\right)^{1/2} = \det(\Omega)^{1/2}, \Omega = D_{2}^{-1}D_{1}D_{1}^{\dagger}(D_{2}^{\dagger})^{-1}$$

$$D_{1} = D([U_{i}], m_{i}, m_{s}), D_{2} = ([U_{i}], m_{i}, m'_{s})$$

$$w = \frac{\int e^{-\xi^{\dagger}\Omega^{1/2}\xi}}{\int e^{-\xi^{\dagger}\xi}} = \left\langle e^{-\xi^{\dagger}(\Omega^{1/2}-1)\xi} \right\rangle$$

$$w(m'_{s}, m_{s}) = w(m'_{s} = m_{n}, m_{n-1}) \cdots w(m_{2}, m_{1} = m_{s})$$

Now observables for reweighted ensemble is calculated by

$$\langle O \rangle (m'_s) = \frac{\sum_i O[U_i] w_i}{\sum_i w_i}$$
 (1)



Measurement details

(2+1) dynamical flavor DWF + Iwasaki gauge action generated by RBC/UKQCD (arXiv:1011.0892)

• DWF+I 0.11fm: $a^{-1}=1.75(3)$ Gev, $m_{res}\sim 5$ Mev Box size=16, $am_s'=0.03,0.031,\cdots \underline{0.04},0.041,\cdots 0.05$ EigCG used, Decrease cost by factor of ~ 3 for $am_l=0.005$.

am_l	MD units	Propagator $\#$
0.005	1420,1460 · · · 8980	1520
0.010	1460,1500 · · · 8540	1424
0.020	1900,1920 · · · 3600	680

• DWF+I 0.08fm : $a^{-1}=2.31(4) {\rm Gev}, \ m_{res}\sim 1.5 {\rm Mev}$ Gaussian source, $\langle r^2 \rangle^{1/2}\sim 6.0$ (generated by LHPC, arXiv:0907.4194), $am_s'=0.025, 0.0255\cdots \underline{0.03}$.

am_l	MD units	Propagator $\#$
0.004	590,600 · · · 6600	(1996)
0.006	544,552 · · · 7600	3528
0.008	590,600 · · · 6600	2064

• DWF+ DSDR: $a^{-1} = 1.37(1)$ Gev, $m_{res} \sim 2.5$ Mev Gaussian smeared source, $am_s' = \underline{0.045}, 0.04525, \cdots 0.052$

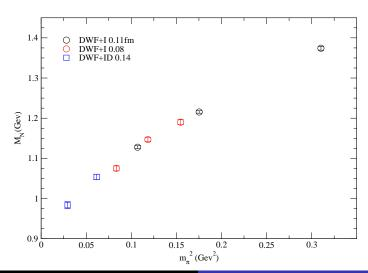
am_l	MD units	Propagator $\#$
0.01	500,508 · · · 2396	(904)
0.042	608,616 · · · 1920	1320

Calculate reweighted nucleon mass $M_N(a, m_l, m_s)$, fit to linear functions with a^2 coefficients.

$$M_N(m_s, m_l, a) = c_0' + \langle N|\bar{s}s|N\rangle(m_l, a)m_s \langle N|\bar{s}s|N\rangle(m_l, a) = c_0 + c_1m_l(+c_2a^2)$$

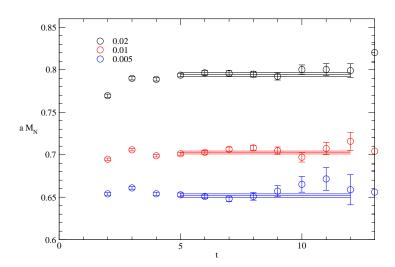
Intro Motivation NssN Reweighting Results Summary

Nucleon mass

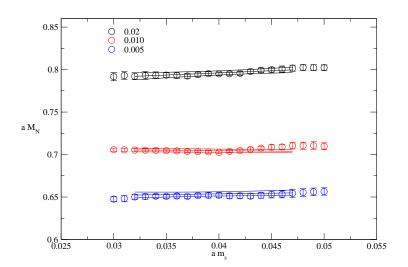




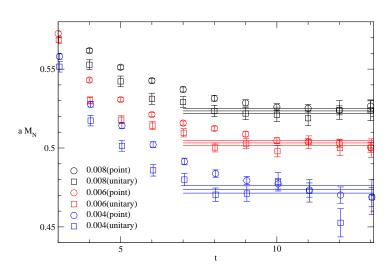
DWF+I 0.11fm



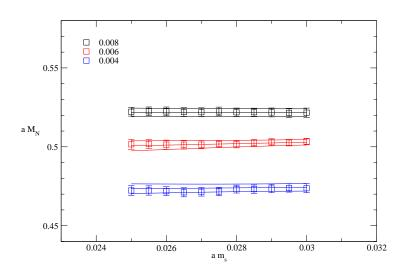




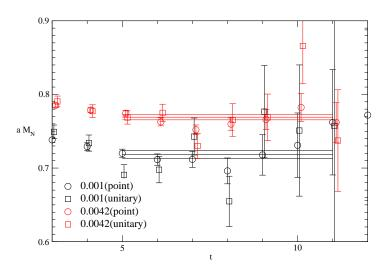
DWF+I 0.08fm



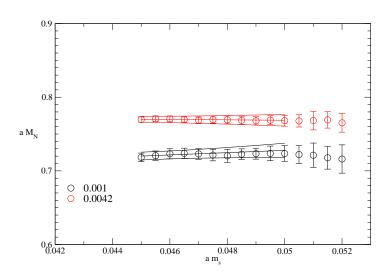


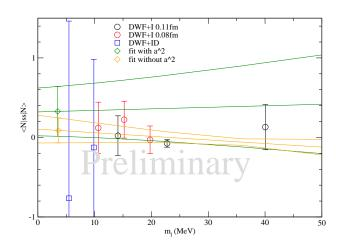


DWF+ID 0.014fm

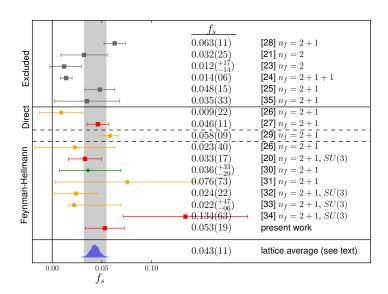








$$\langle N|\bar{s}s|N\rangle$$
 (2Gev, $m_I=m_{phys}$, preliminary) = 0.09(17)(without a^2) 0.35(33) (with a^2)



From Junnarkar & Walker-Loud, (arXiv:1301.1114)



Summary & Outlook

Measurement of $M_N(m_s)$ by up to $\sim 20\%$ from the dynamical m_s seems stable, allowing the extraction of dm_N/dm_s . Current preliminary continuum extrapolation is $\langle N|\bar{s}s|N\rangle(2{\rm Gev})\sim 0.35(33)$. How can we improve?

• Statistical error: Smallness of the signal suggests more accurate measurement of M_N on each ensemble is crucial in improving the statistical error.

Nucleon 2-point function is inherently noisy (S/N $\sim \exp[-(M_N - 3M_\pi)]$.

We should calculate 2pt on multiple source positions per configuration. Various techniques are being developed to reduce the cost of multiple light quark inversions per configurations (Low Mode/All Mode Averaging(LMA,AMA), EigCG, Deflation, ...). It remains to be seen how effective and practical these techniques will continue to be as we approach the continuum limit (smaller a, larger V).

- Chiral extrapolation:
 - Theory dependence significant. (How much can we trust BChPT?) Measurements at lighter pion mass would help greatly in controlling chiral extrapolation. Possible to combine these with DSDR lattices ($m_\pi \sim 180,250 {\rm Mev}$) and/or new DWF+I ensembles near physical pion mass.
- Continuum (a²) extrapolation:
 Small statistical errors on more than 1 lattice spacing crucial for unconstrained fit. Despite difficulties from signal being small, would be very nice to be able to do contininuum extrapolation as rigorously as other quantities.

DWF+I 0.11, 0.08fm ensemble generation at physical pion mass has started.

Overall: Lattice results strongly suggests $\langle N|\bar{s}s|N\rangle$ is substantially smaller than previously estimated. (Weighted average of lattice results for $f_{T_s}=0.043\pm0.011$, from arXiv:1301.1114). There is a significant room for improvement.

Stay tuned!



DWF with Dislocation Suppressing Determinant Ratio

Renfrew et. al., arXiv:0902.2587

Motivation: Dislocations which induce chiral symmetry breaking is probably the biggest hurdle for Ginsparg-Wilson fermions at larger lattice spacing. Critical slowing down at smaller lattice spacing makes it impractical to decrease $a. \rightarrow$ Introduce additional term to suppress dislocations at moderate lattice spacing.

Examples: QCD Thermodynamics, Nucleon matrix elements, Weak matrix elements ($K \to \pi\pi$)

Use a ratio of Dirac Operator with imaginary Wilson masses to control the suppression of eigenvalues near $-M_5$ while preserve larger eigenvalues.

$$\begin{split} \mathcal{W}(\textit{M}_{5},\epsilon_{\textit{f}},\epsilon_{\textit{b}}) &= \frac{\det[\textit{D}_{\mathcal{W}}(-\textit{M}_{5} + \imath\epsilon_{\textit{f}}\gamma^{5})^{\dagger}\textit{D}_{\mathcal{W}}(-\textit{M}_{5} + \imath\epsilon_{\textit{f}}\gamma^{5})]}{\det[\textit{D}_{\mathcal{W}}(-\textit{M}_{5} + \imath\epsilon_{\textit{b}}\gamma^{5})^{\dagger}\textit{D}_{\mathcal{W}}(-\textit{M}_{5} + \imath\epsilon_{\textit{b}}\gamma^{5})]} \\ &= \frac{\det[\textit{D}_{\mathcal{W}}(-\textit{M}_{5})^{\dagger}\textit{D}_{\mathcal{W}}(-\textit{M}_{5})] + \epsilon_{\textit{f}}^{2}}{\det[\textit{D}_{\mathcal{W}}(-\textit{M}_{5})^{\dagger}\textit{D}_{\mathcal{W}}(-\textit{M}_{5})] + \epsilon_{\textit{b}}^{2}} = \prod_{i} \frac{\lambda_{i}^{2} + \epsilon_{\textit{f}}^{2}}{\lambda_{i}^{2} + \epsilon_{\textit{b}}^{2}} \\ &\sim 1 \quad \text{for} \lambda_{i} \gg \epsilon_{\textit{b}}, \epsilon_{\textit{f}}, \quad \sim \epsilon_{\textit{f}}^{2}/\epsilon_{\textit{b}}^{2} \text{for} \lambda_{i} \ll \epsilon_{\textit{f}}. \end{split}$$

