Back in 1979	Gradient flow	Scale setting	Step Scaling	Conclusion

# Lattice scales then and now

#### Anna Hasenfratz University of Colorado Boulder





PHYSICAL REVIEW D

BACK IN 1979....

VOLUME 21, NUMBER 8

15 APRIL 1980

#### Monte Carlo study of quantized SU(2) gauge theory

Michael Creutz Department of Physics, Brookhaven National Laboratory, Upton, New York 11973 (Received 24 October 1979)

Using Monte Carlo techniques, we evaluate path integrals for pure SU(2) gauge fields. Wilson's regularization procedure on a lattice of up to 10' sites controls ultraviolet divergences. Our renormalization prescription, based on confinement, is to hold fixed the string tension, the coefficient of the asymptotic linear potential between sources in the fundamental representation of the gauge group. Upon reducing the cutoff, we observe a logarithmic decrease of the bare coupling constant in a manner consistent with the perturbative renormalization-group prediction. This supports the coexistence of confinement and asymptotic freedom for quantized non-Abelian gauge fields.

#### This paper is a real treasure trove

- Monte Carlo algorithm for SU(2)
- Operators Creutz ratio

- Continuum limit and renormalization group
- Results: string tension!

◆□ ▶ ◆□ ▶ ◆ □ ▶ ◆ □ ▶ ● ○ ○ ○ ○

Back in 1979 Gradient flow Scale setting Step Scaling Conclusion THE STRING TENSION (ON THE LAST PAGE)

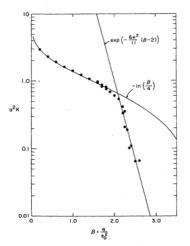


FIG. 6. The cutoff squared times the string tension as a function of  $\beta$ . The solid lines are the strong- and weak-coupling limits.

"We have shown the onset of asymptotic freedom for the bare coupling constant in a renormalization scheme based on confinement. This is strongly suggestive that SU(2) non-Abelian gauge theory simultaneously exhibits confinement and asymptotic freedom." On 10<sup>4</sup> volumes - what luck!





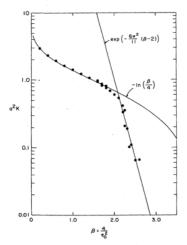


FIG. 6. The cutoff squared times the string tension as a function of  $\beta$ . The solid lines are the strong- and weak-coupling limits. ... where the renormalization scale is

$$\Lambda \approx \sqrt{K} \exp\left(-\frac{6\pi^2}{11}\right) = \frac{1}{200}\sqrt{K},$$

thus we see ... a rather large dimensionless number.



# THE STRING TENSION (ON THE LAST PAGE)

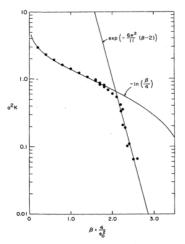


FIG. 6. The cutoff squared times the string tension as a function of  $\beta$ . The solid lines are the strong- and weak-coupling limits. ... where the renormalization scale is

$$\Lambda \approx \sqrt{K} \exp\left(-\frac{6\pi^2}{11}\right) = \frac{1}{200}\sqrt{K},$$

thus we see ... a rather large dimensionless number.

#### Is that a problem?

# The $\Lambda$ parameter



▲□▶ ▲□▶ ▲ □▶ ▲ □▶ ▲ □ ● ● ● ●

Already in 1979 it was known that

- The continuum  $\Lambda_{\rm OCD}$  depends weakly on the RG scheme (MOM, MS,  $\overline{MS}$  are within 10%)
- $\Lambda_{\text{OCD}} \sim \sqrt{K}$  (up to a factor of two or so
- $\sqrt{K}/\Lambda_{\text{latt}} \approx 200$  means
  - either that QCD / SU(N) gauge group does not describe strong interactions
  - or that  $\Lambda_{\text{latt}}$  is very different from  $\Lambda_{\text{cont}}$ Lattice perturbation theory is strange!

### The $\Lambda$ parameter



And so my Master's thesis was born: calculate

# $\Lambda_{\rm latt}/\Lambda_{\rm MOM}$

- Sometimes I even knew what I was doing
- I still have a deep appreciation for lattice PT
- It was all those tadpoles .....

 $\Lambda^{MOM}_{Feynman\,gauge} = 57.5 \Lambda_{lattice} \quad for \quad SU(2)$ 

- an other factor of 3 is due to 2-loop corrections, and everything works out

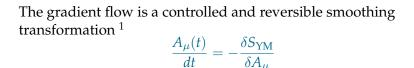


▲ロト ▲ □ ト ▲ □ ト ▲ □ ト ● □ ● ○ ○ ○ ○

- the string tension served for a while as the favored lattice scale
- ▶ the Sommer parameter *r*<sup>0</sup> and its variants took over and are still in play
- fermionic scales ( $f_{\pi}$ ,  $m_{\Omega}$ ) became popular with reliable dynamical simulations
- there is a new kid on the block : the gradient flow scale

# Ŧ

THE GRADIENT FLOW



with smoothing range  $\approx \sqrt{8t}$ . If  $\sqrt{8t} \gg a$  the UV fluctuations are removed  $\longrightarrow$  renormalized quantities can be defined



Define a running coupling

$$g_{GF}^2\left(\mu = \frac{1}{\sqrt{8t}}\right) = \frac{1}{N}t^2 \langle E(t) \rangle, \qquad E(t) = -\frac{1}{2}G_{\mu\nu}^2$$

- easy to measure with small systematical errors
- can be combined with any boundary conditions
- appropriate both for scale setting and step scaling function

◆□ ▶ ◆□ ▶ ◆ □ ▶ ◆ □ ▶ ● ○ ○ ○ ○

#### SCALE SETTING WITH GRADIENT FLOW

Define a running coupling

$$g_{GF}^2\left(\mu = \frac{1}{\sqrt{8t}}\right) = \frac{1}{\mathcal{N}}t^2 \langle E(t) \rangle, \qquad E(t) = -\frac{1}{2}G_{\mu\nu}^2$$

Fix  $g_{GF}^2\left(\mu = \frac{1}{\sqrt{8t_q}}\right) = g_q^2$ : defines  $\mu \to t_q^{\text{latt}} = t_q/a^2$ Determine  $t_q$  in physical units  $\to a$  can be calculated  $t_0$  scale:  $g^2(t_0) = 0.3/\mathcal{N}$ 

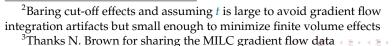
Different choices of  $g_q^2$  should predict the same scale :  $t_q/t_0$  should be independent of the gauge coupling.




Back in 1979 Gradient flow Scale setting Step Scaling Conclusion

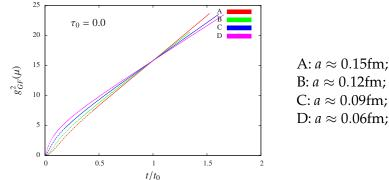
### SCALE SETTING WITH GRADIENT FLOW

 $\tilde{g}_{GF}^2$  vs  $t/t_0$  should be independent of the lattice spacing <sup>2</sup> Example: HISQ action,  $m_s/m_l = 27$ , large volume simulations <sup>3</sup>





э



Options to improve: <sup>4</sup>

- $w_0$  scale <sup>5</sup>
- perturbative improvement (action+flow+operator)
- ► t-shift improved  $\tilde{g}_{GF}^2(\mu)$  : simple modification (1404.0984)
  - designed for step scaling but works for scale setting
  - easy to implement with one free parameter
  - can remove most cut-off effects
  - works at strong coupling

<sup>&</sup>lt;sup>4</sup>Sommer 2013, Ramos 2014 <sup>5</sup>Borsanyi 2012

Back in 1979	Gradient flow	Scale setting	Step Scaling	Conclusion
T-SHIFT I	MPROVED GI	RADIENT FLO	OW	Ģ

Define the t-shifted coupling as

$$\tilde{g}_{GF}^2\left(\mu = \frac{1}{\sqrt{8t}}, a\right) = \frac{1}{\mathcal{N}} t^2 \langle E(t + a^2 \tau_0) \rangle, \qquad a^2 \tau_0 \ll t$$

▲□▶ ▲□▶ ▲ 三▶ ▲ 三▶ - 三里 - のへぐ

In the continuum  $a \to 0$  limit  $\tilde{g}_{GF}^2(\mu) \to g_{GF}^2(\mu)$ 

Define the t-shifted coupling as

$$\tilde{g}_{GF}^2\left(\mu = \frac{1}{\sqrt{8t}}, a\right) = \frac{1}{\mathcal{N}} t^2 \langle E(t + a^2 \tau_0) \rangle, \qquad a^2 \tau_0 \ll t$$

In the continuum  $a \to 0$  limit  $\tilde{g}_{GF}^2(\mu) \to g_{GF}^2(\mu)$ 

Why would this help? Three ways of looking at it: 1.  $\langle E(t) \rangle \rightarrow \langle E(t + a^2 \tau_0) \rangle$ replaces E(t) with a smeared operator  $\rightarrow$  smearing tends to remove lattice artifacts 2.  $t + a^2 \tau_0 \rightarrow t$  removes initial flow time artifacts 3. The shift can remove  $O(a^2)$  terms



Back in 1979	Gradient flow	Scale setting	Step Scaling	Conclusion
T-SHIFT	IMPROVED GI	RADIENT FLO	OW	Gr

Expand the t-shifted coupling

$$\tilde{g}_{GF}^2(\mu = \frac{1}{\sqrt{8t}}, a) = \frac{1}{N} t^2 \langle E(t + a^2 \tau_0) \rangle, \qquad a^2 \tau_0 \ll t$$

in  $a^2 \tau_0$ 

$$\tilde{g}_{GF}^2(\mu, a) = g_{GF}^2(\mu, a) + a^2 \tau_0 \frac{d}{dt} (t^2 \langle E(t) \rangle) + \dots$$

$$g_{GF}^2(\mu, a) = g_{GF}^2(\mu) + a^2 \mathcal{C} + \dots$$

If  $C = -\tau_0 \frac{d}{dt} (t^2 \langle E(t) \rangle)$  the  $O(a^2)$  corrections are removed  $\tilde{g}_{GF}^2(\mu, a) = g_{GF}^2(\mu) + O(a^4, a^2 \log^n(a))$ 



It might even help at 1-loop level:

$$\tilde{g}_{GF}^{2}(t,a) = \frac{1}{N} t^{2} \langle E(t+a^{2}\tau_{0}) \rangle = g_{GF}^{2} \left(t+a^{2}\tau_{0}\right) \left(1+\frac{a^{2}\tau_{0}}{t}\right)^{-2}$$

 $(1 + a^2 \tau_0 / t)^{-1}$  term gives tree-level corrections while

$$g_{GF}^{2}(t+a^{2}\tau_{0}) = g_{GF}^{2}(t) + \frac{a^{2}\tau_{0}}{t} t \frac{dg_{GF}^{2}}{dt} + \dots = g_{GF}^{2}(t) + \frac{a^{2}\tau_{0}}{t} b_{0}g_{GF}^{4}(t) + \dots$$

gives 1-loop corrections. If

- the tree level corrections are small
- or removed analytically

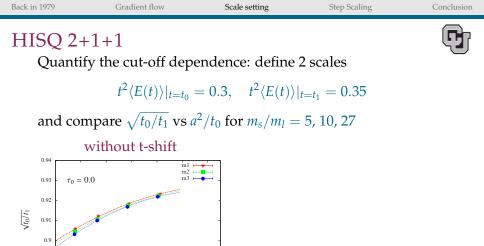
the  $\tau_0$  shift could give 1-loop improvement!

#### T-SHIFT IMPROVED GRADIENT FLOW



$$\tilde{g}_{GF}^2(\mu = \frac{1}{\sqrt{8t}}, a) = \frac{1}{\mathcal{N}} t^2 \langle E(t + a^2 \tau_0) \rangle,$$

- Every  $\tau_0$  value is correct some are just better
- ► If the tree-level corrections are small, *τ*<sub>0</sub> = const can give 1-loop improvement
- ► For full O(a<sup>2</sup>) improvement τ<sub>opt</sub> must depend on both the bare and renormalized couplings
  - $\rightarrow$  might mean no predictive power
- ightarrow comparing different  $au_0$  values is a good consistency check



◆□ ▶ ◆□ ▶ ◆ □ ▶ ◆ □ ▶ ● ○ ○ ○ ○

1.2

Quadratic + quartic  $a^2$  dependence?

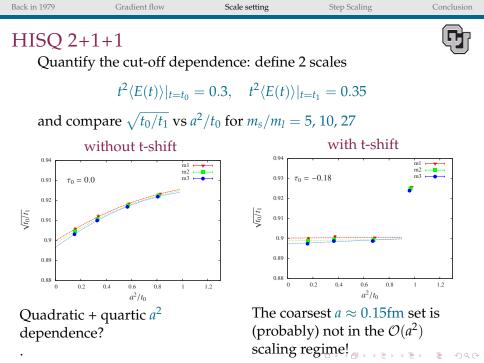
 $a^2/t_0$ 

0.2 0.4 0.6 0.8

0.89

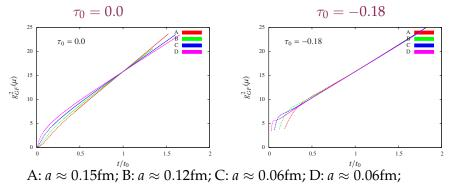
.

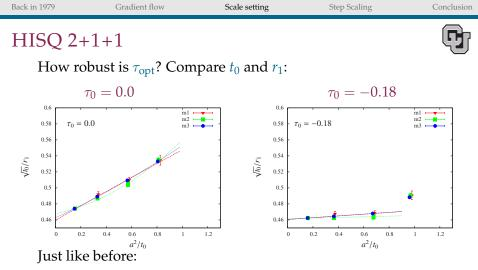
0





There is nothing special about  $t_0$  or  $t_1$ :  $\tilde{g}_{GF}^2$  vs  $t/t_0$  should be independent of the lattice spacing if there are no cut-off effects <sup>6</sup>





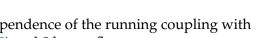
▶ without t-shift improvement lattice artifacts mask that the coarsest set is not in the O(a<sup>2</sup>) scaling regime

(日)(同)(日)(日)(日)(日)

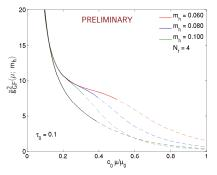
 With t-shift the lattice scale is predicted better than 1% (τ<sub>opt</sub> is predicted using t<sub>0</sub>/t<sub>1</sub>)



# 4 + 8 FLAVOR RUNNING COUPLING



The energy dependence of the running coupling with 4 chiral ( $m_1 = 0$ ) and 8 heavy flavors:

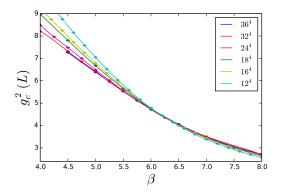


interpolates between 12 flavors (conformal) and 4 flavors (chirally broken) : observe the walking!



 $g_{GF}^2(L)$  versus  $\beta$  bare coupling shows crossings ( $g_{GF}^2(L)$  is independent of the scale)

- does that imply an IRFP?

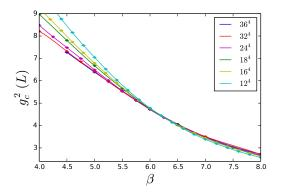




# STEP SCALING: $N_f = 12$

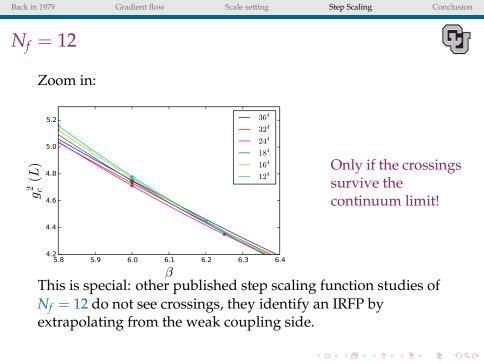
 $g_{GF}^2(L)$  versus  $\beta$  bare coupling shows crossings ( $g_{GF}^2(L)$  is independent of the scale)

- does that imply an IRFP?

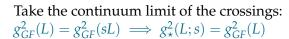


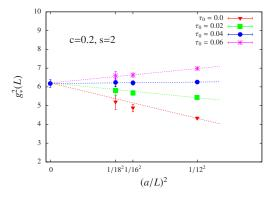
#### Only if the crossings survive the continuum limit!

◆□ ▶ ◆□ ▶ ◆ □ ▶ ◆ □ ▶ ● ○ ○ ○ ○







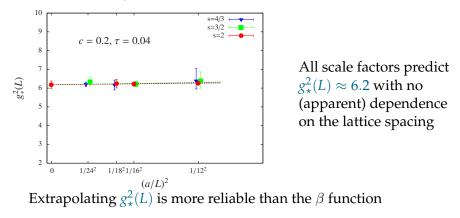


c = 0.2, s = 2

optimization is essential,  $au_{
m opt} pprox 0.04$ 

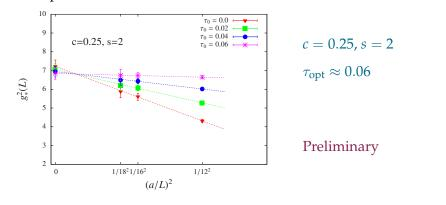


Combine s = 4/3, 3/2 and 2 with common  $\tau_0 = 0.04$ 





Results are similar with c = 0.25, 0.3 Larger c gives stronger  $g_{\star}^2(L)$  and has increased statistical errors, but t-shift improvement works the same




▲ロト ▲課 ト ▲注 ト ▲注 ト - 注 - のへで

# t-shift gradient flow improvement is a simple yet powerful method

- ▶ It is easy to implement and can give 1-loop improvement
- In step scaling function studies extrapolation to the continuum limit is possible even at strong running coupling
- ► In scale setting the optimal  $\tau_0$  parameter can be found by comparing two configuration sets
- ▶ t-shift improved coupling can reveal non O(a<sup>2</sup>) scaling violations that are hidden otherwise

<ロト < 同ト < 三ト < 三ト < 三ト < ○へへ</p>

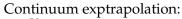
# THANK YOU MIKE FOR LEADING THE WAY!

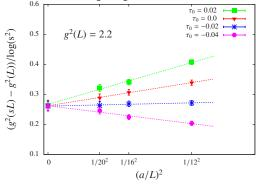




- Define discrete  $\beta$  function with scale change s = 1.5

$$\beta_{\text{lat}}(g_{GF}^2; s; a) = \frac{\tilde{g}_{GF}^2(L; a) - \tilde{g}_{GF}^2(sL; a)}{\log(s^2)}$$





Cut-off corrections with our action are small

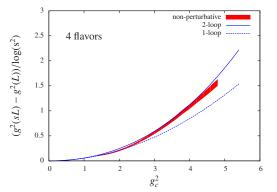
All  $\tau_0$  shifts predict the same continuum value  $\rightarrow$  consistency check!

イロト 不得 とくほ とくほとう

-



#### Discrete $\beta$ function



Close agreement with 2-loop perturbative value

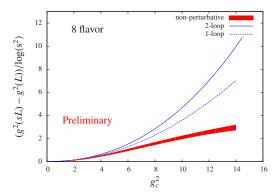
 $\tau_0 = -0.02 - 0.0$  in the investigated  $g_{GF}^2$  range

ヘロト 不聞 と 不良 と 不良 とう

3



#### Expected to be chirally broken but very strongly coupled



Very different from 2-loop perturbative

 $\tau_0 = 0.0 - 0.04$  with 1x nHYP  $\tau_0 = 0.12 - 0.20$  with 2x nHYP t-shift optimization is essential

▲ロト ▲ □ ト ▲ □ ト ▲ □ ト ● □ ● ○ ○ ○ ○